# **EXTREME® 300 SERIES GRILLE**

Models EPG324 (straight) and EPG324B (brick)

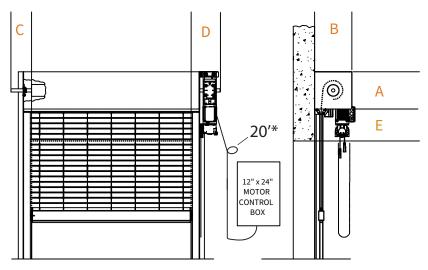
# **MEASURE THE WIDTH AND HEIGHT OF THE OPENING**

### FACE OF WALL


16' HEIGHT	19"	19" B	c	D	E
15′	19″	19″			
14′	18″	18″	5.5″	11″	7″
13′	18″	18″			
12′	17″	17″			
11′	17″	17″			
10'	16″	16″			
9′	16″	16″			
8′	16″	16″			
7′	15″	15″			
6′	15″	15″			

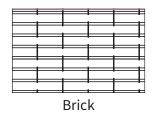
## **BETWEEN JAMBS**

13' 14'	18" 18"	18″ 18″	5.5"	11″	7"
	-				
12' 13'	17" 18"	17" 18"			
11′	17″	17″			
10'	17″	17″			
9′	17″	17″			
8′	17″	17″			
7′	17″	17″			
6′	17″	17"			



## **CURTAIN DESIGNS**





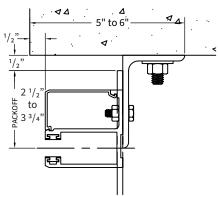
The dimensions featured on this sheet are provided as a guide. Please visit our website at www.cornelliron.com/drawings to generate drawings on demand with exact dimensions.



## **GUIDE CONSTRUCTION OPTIONS**

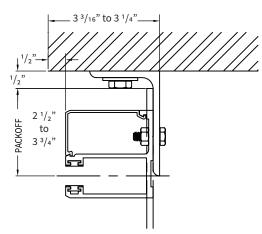
#### FACE OF WALL Z

Typically used with masonry wall construction, guides are mounted to the interior or exterior side of the wall.



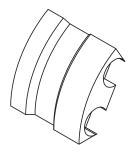
#### FACE OF WALL E

Typically used with steel jambs, guides are mounted to the interior or exterior side of the wall.



#### **BELLMOUTH UHMW HIGH CYCLE**

For quiet, efficient operation



#### FACE OF WALL Z WITH 3x3 TUBES

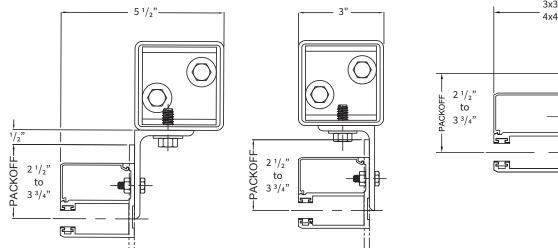
Used when there is uneven or insufficient wall structure, guides are mounted to tubes attached to floor and overhead structure.

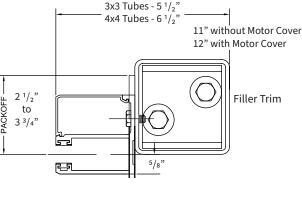
#### FACE OF WALL E WITH 3x3 TUBES

Used when there is uneven or insufficient wall structure, guides are mounted to tubes attached to floor and overhead structure.

#### **BETWEEN JAMBS WITH SQUARE TUBES** (3x3 & 4x4 STEEL TUBES AVAILABLE)

Typically used if there's no wall support, trim piece required to provide clearance for operator.





The dimensions featured on this sheet are provided as a guide. Please visit our website at www.cornelliron.com/drawings to generate drawings on demand with exact dimensions.

## **CUSTOM-DESIGNED SOLUTIONS**

Our experienced Architectural Design Support Team can customize our products to fit your specific application.

🔇 877.537.4567 🛛 🧧 arch@cornellcookson.com

